

Rangefinder-type Microwave Slab Tracking Sensor MWS-MT-1 PAT. Micro-Tracker

Penetrates steam 50msec. high speed response



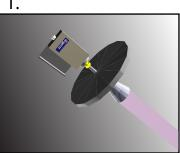
Vertical installation For slabs of any thickness


WADECO CO.,LTD.

MWS-MT-1

Unaffected by high temperatures, steam or water! 1. 3.

The MWS-MT-1 type Micro-Tracker has been developed for product tracking in the hot line process. The unit consists of a controller, antenna, and reflector. The MWS-MT-1 is an FM – CW method range finder. The MWS-MT-1 emits microwaves towards the reflect object in $\overline{2}$ order to measure the reflection from it. When a slab interrupts the beam between the antenna and the reflect object, the reflection will not be received resulting in the slab presence signal being output. The sensor can be installed either on a diagonal or horizontal axis. Because of the digital detection, this will not be affected by vapor, water running on the slab and/or water spray.







Options:

- 1. Heat shield board
- 2. Water cooled bed
- 3. Wavequide
- 4. Ceramic antenna cover (For horizontal installation)

Features

Unaffected by adverse conditions

Microwaves are unaffected by heat, vapor, flames, or water running on the slab and water spray. When countermeasures to heat are required, use the options above.

High reliability

The MWS-MT-1 detects the presence or absence of the slab by receiving or not receiving the reflection from the reflector. Because of digital detection, this will not be affected by vapor, water running on the slab or water spray.

High speed response time

50msec. update time.

No beam slippage

Beam adjustment is easy because the beam is conical-shaped and there will be no errors caused by slippage of the beam.

No set-to-set interference

This permits the use of multiple Micro-Trackers in close proximity to each other.

Enclosure rating IP65 equivalent

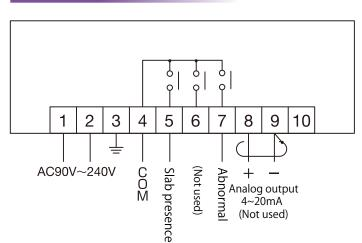
New reasonable price

MICRO-TRACKER

Specifications

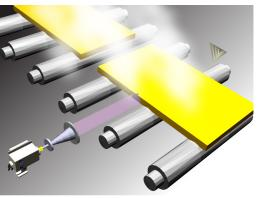
Sensor type	MWS-MT-1		
Reflector type	CR-200T (In case of vertical installation, reflector is not necessary)		
Power supply	AC90V~240V、50/60Hz		
Operating range	10m (distance from antenna to reflect object)		
Frequency & transmission power	24GHz approx. Less than 10mW		
Slab presence output	1a solid state relay: DC24V, 0.1A (standard) or 1a relay contacts: AC250V, 2A cosø=1 (optional)		
Abnormal output	1a solid state relay: DC24V, 0.1A (standard) or 1a relay contacts: AC250V, 2A cosø=1 (optional)		
Delay time from power on to function	Approx. 5sec.		
Power consumption	10VA		
Noise immunity	Pulse noise from noise simulator \pm 1.5KV (normal and common mode)		
Ambient operating temperature	-10°C ~ +55°C		
Enclosure rating	IP65/NEMA4 equivalent		
Construction	Sensor: aluminum diecast (main body), SS400 (base and cover) Reflector: SS400		
Color	Grey		
Weight	Sensor: Approx. 3.3kg (4.7kg) Reflector: Approx. 1.0kg		

Wiring

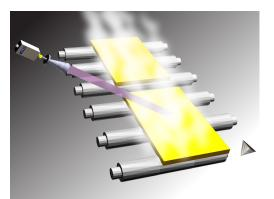


Relay configuration

Purpose		Slab Presence	Abnormal
Terminal number		4-5	4-7
Unpowered state		Open	Open
Powered State	Non-detecting state	Closed	Closed
	Detecting state	Open	Open

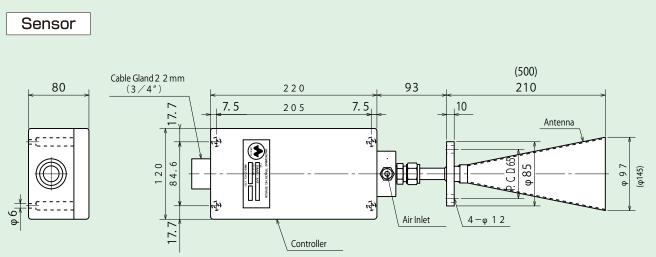


Horizontal installation For slabs of thickness >20mm



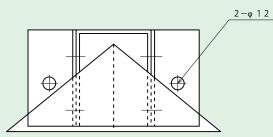
Diagonal installation For slabs of any thickness

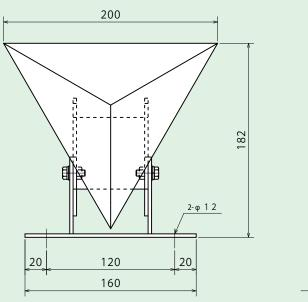
Dimensions



Note: The dimensions in parentheses are for use of a roller as the reflect object.

Reflector





These specifications may be changed without notice.



TEL.+81-6-6482-3838 FAX.+81-6-6481-6321 TOKYO BRANCH 202 Shibuya-homes, 2-1, Udagawa-cho, Shibuya-ku, Tokyo 150-0042,Japan TEL.+81-3-3770-5519 FAX.+81-3-3770-5520 URL : http://www.wadeco.co.jp